

Digital IMPAC pyrometer for measurement of glass surfaces with a spectral response of  $5.14 \mu m$ 

## IN 140/5 • IN 140/5-H • IN 140/5-L

- Temperature ranges between 250 and 2500 °C
- Very short response time, min 10 ms
- Extremely small spot sizes, min 0.9 mm
- Focusable optics
- Optimized thru-lens view finder or laser targeting light
- Built-in digital display
- Interface RS232 / RS485 switchable
- Test current output



The IN 140/5 is a digital pyrometer for non-contact temperature measurement of glass and quartz glass surfaces with temperature ranges between 250 and 2500°C.

The instrument is characterized by a very short response time and extremely small spot sizes. Thus it is applicable for fast measuring tasks and for the measurement of smallest objects.

The type IN 140/5-L is equipped with a optics with better field of view (optics 2-NL).

The high speed version IN 140/5-H has a shorter response time of only 10 ms.

For optimal match of the instrument to the application (size of the measuring object, measuring distance) different focusable optics are available. The exact alignment of the measuring object will be achieved by a laser targeting light or a optimized thru-lens view finder.

The pyrometer is equipped with a display which shows in measuring mode the current temperature. Additionally all parameters can be read if they are changed via the integrated keys at the instrument.

Via serial interface and the provided software InfraWin the

temperature can be displayed and stored on a PC, parametrizing can also be done.

The diagnostics function allows to check pyrometer and wiring.

#### **Typical applications:**

- Flat glass fabrication
- Bulb production
- Car glass assembly
- Glass bending

## **Technical Data**

| Temperature ranges:  | 250 - 1400 °C (MB 14) 450 - 1500 °C (MB 15)<br>300 - 1600 °C (MB 16) 500 - 2500 °C (MB 25)   |  |  |
|--|--|--|--|
| Sub range:   | any range adjustable within the temperature range, minimum span 51 °C  |  |  |
| Data handling:   | digital  |  |  |
| Spectral range:  | 5.14 µm (narrow band, for glass surfaces)  |  |  |
| IR detector:   | Thermopile   |  |  |
| Power supply:  | 24 V AC or DC (14 to 30 V AC or DC) (AC: 48 to 62 Hz)  |  |  |
| Power consumption:   | max. 1.2 W   |  |  |
| Analog output:   | 0 - 20 mA or 4 - 20 mA (linear), switchable; test current 10 mA or 12 mA by pressing test key  |  |  |
| Load:  | 0 to 500 $\Omega$  |  |  |
| Digital Interface:   | RS232 or RS485 addressable (half duplex), switchable; baud rate 1200 up to 115200 Bd   |  |  |
| Resolution:  | 0.1 °C on interface; 0.1 °C/°F (450 to 999 °C / 842 to 999 °F), 1°C (= 1000 °C/°F) on display; < 0.1% of the adjusted temperature sub range at the analog output   |  |  |
| Isolation:   | power supply, analog output and digital interface are galvanically isolated from each other  |  |  |
| Operation signal:  | green LED  |  |  |
| LC display:  | illuminated LC display for temperature indication or parameter settings  |  |  |
| Parameters:  | emissivity, exposure time, analog output, temperature sub range, settings of the maximum value storage, address, baud rate, internal temperature of the pyrometer.   |  |  |
| Emissivity ε:  | 10 120% adjustable in the instrument or via interface in steps of 0.1%   |  |  |
| Exposure time t <sub>90</sub> :  | IN 140/5; IN 140/5-L: 40 ms; adjustable up to 0.05 s; 0.25 s; 1 s; 3 s; 10 s<br>IN 140/5-H: 10 ms; adjustable up to 0.05 s; 0.25 s; 1 s; 3 s; 10 s   |  |  |
| Maximum value storage:   | built-in single or double storage. Clearing with adjusted time tclear (off; 0.01 s; 0.05 s; 0.25 s; 1 s; 5 s; 25 s), extern, via interface or automatically with the next measuring object   |  |  |
| Uncertainty: $(\epsilon = 1, tg_0 = 1 s)$  | up to 1300 °C:  0.6% of reading in °C or 2 °C  1% of reading in °C or 3 °C  (T <sub>amb</sub> · = 15 - 30 °C) *)  above 1300 °C:  0.8 % of reading in °C  (T <sub>amb</sub> · = 0 - 15 or 30 - 70 °C) *)  (T <sub>amb</sub> · = 15 - 30 °C)  (T <sub>amb</sub> · = 15 - 30 °C)  (T <sub>amb</sub> · = 0 - 15 or 30 - 70 °C)  *) whichever value is greater. The instrument must be at a constant ambient temperature for a minimum of 30 minutes |  |  |
| Repeatability ( $\varepsilon = 1$ , $t_{90} = 1$ s):   | 0.3% of measured value in °C   |  |  |
| Noise Equivalent Temperature Difference (NETD): $(\epsilon=1, tg_0=1 \text{ s}) \text{ T}_{amb}.=1040 \text{ °C})$ | $ \begin{array}{llllllllllllllllllllllllllllllllllll$  |  |  |
| Sighting:  | thru-lens view finder or laser targeting light (max. power level < 1 mW, I = 630-680 nm, CDRH class II)  |  |  |
| Ambient temperature:   | 0 to 70 °C OD NOT STARE INTO BEAM WAVELENGTH: 530-580nm  |  |  |
| Storage temperature:   | -20 to 80 °C   |  |  |
| Rel. humidity  | non-condensing conditions  |  |  |
| Protection class:  | IP65 (DIN 40050)   |  |  |
| Weight:  | арргох. 550 g  |  |  |
| CE-label:  | according to EU directives about electromagnetic immunity  |  |  |

### **Features**

Advantages or the digital signal processing: The signal processing of series 140 pyrometers is fully digital, i.e. the detector signal are digitized immediately and digitally processed. With this technique an extremely high accuracy and repeatability is achieved.

Accuracy: The high accuracy is achieved by the digital linearisation of the sensor output as well as the digital compensation for the ambient

temperature.

Temperature Range: Due to the digital technique any temperature sub range within the full temperature range can be set. The analog measuring output


corresponds automatically to the selected sub range. This setting of a sub range does not effect the high accuracy and repeatability.

**Output:** The analog measuring outputs 0 ... 20 mA or 4 ... 20 mA are selectable as well as the serial digital interfaces RS232 or RS485. Additionally

the interface allows the controlling of the pyrometer via PC

**Bus Control:** The serial interface RS485 facilitates the integration of the

pyrometer into existing field bus systems.



Laser targeting light (or thru-lens view finder) Power supply, analog output, serial interface

LC-Display

## **Focusable Optics**

| Focusable optics for IN 140/5 and IN 140/5-H |                 |                                |                 |  |
|--|-----------------|--------------------------------|-----------------|--|
|  | Measuring       | Spot size M <sub>90</sub> [mm] |                 |  |
|  | distance a [mm] | MB 14 and MB 16                | MB 15 and MB 25 |  |
| S  | a = 100         | 1.3                            | 1               |  |
| Optics<br>1-N                                | a = 111         | 1.3                            | 1               |  |
| 0  | a = 128         | 1.4                            | 1.1             |  |
| Optics<br>2-N                                | a = 187         | 1.6                            | 1.3             |  |
|  | a = 229         | 2.1                            | 1.7             |  |
|  | a = 322         | 2.9                            | 2.4             |  |
| Optics<br>3-N                                | a = 362         | 3.3                            | 2.4             |  |
|  | a = 508         | 5                              | 3.6             |  |
|  | a = 2170        | 21                             | 15              |  |
| Aperture D [mm] *):                          |                 | 14 17                          |                 |  |

| Focusable optics for IN 140/5-L |                 |                                |                 |  |
|---------------------------------|-----------------|--------------------------------|-----------------|--|
|                                 | Measuring       | Spot size M <sub>90</sub> [mm] |                 |  |
|                                 | distance a [mm] | MB 14 and MB 16                | MB 15 and MB 25 |  |
| Optics<br>2-NL                  | a = 159         | 1.3                            | 0.9             |  |
|                                 | a = 178         | 1.6                            | 1.1             |  |
|                                 | a = 235         | 2.2                            | 1.5             |  |
| Aperture D [mm] *):             |                 | 14                             | 17              |  |

<sup>\*)</sup> Note: The aperture D depends on the objective length

The pyrometers are available with different focusable optics. They offer the smallest possible spot size at any distance (ex-

ception: the optics of the IN 140/5-L with MB 15 and view finder is fixed adjusted). The adjustment can be done easily without additional tools with help of the "turn and clamp" mechanism (one hand). The spot sizes are shown in the following table (all distances are measured from the front of the lens). For spot sizes between those in the table, values can be found by interpolation.

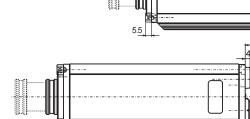


|                           | Fixed optics for IN 140/5-L  |  |  |
|---------------------------|------------------------------|--|--|
|                           | Measuring<br>distance a [mm] | Spot size M <sub>90</sub> [mm]<br>MB 15 (viewfinder) |  |
| Optics<br>2-NL<br>(fixed) | a = 163                      | 0.9  |  |
|                           | Aperture D [mm]              | 17   |  |

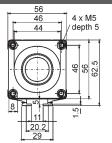
43.5

### **Dimensions**

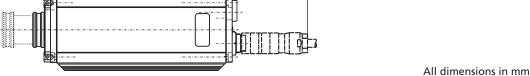
Pyrometer with thru-lens viewfinder



26 10



Pyrometer with laser targeting light



159

## Reference Numbers

| Туре                      | Temperati | ıre Range     | With laser<br>targeting light | With thru-lens<br>view finder |
|---------------------------|-----------|---------------|-------------------------------|-------------------------------|
|                           | MB 14:    | 250 - 1400 °C | 3 877 380                     | 3 877 390                     |
| IN 140/5                  | MB 16:    | 300 - 1600 °C | 3 877 360                     | 3 877 370                     |
| (focusable optics)        | MB 15:    | 450 - 1500 °C | 3 877 400                     | 3 877 410                     |
|                           | MB 15:    | 450 - 1500 °C | 3 877 420                     | 3 877 430                     |
|                           | MB 14:    | 250 - 1400 °C | 3 877 580                     | 3 877 590                     |
| IN 140/5-H                | MB 16:    | 300 - 1600 °C | 3 877 560                     | 3 877 570                     |
| (focusable optics)        | MB 16:    | 300 - 1600 °C | 3 877 600                     | 3 877 610                     |
|                           | MB 25:    | 500 - 2500 °C | 3 877 620                     | 3 877 630                     |
|                           | MB 14:    | 250 - 1400 °C | 3 877 480                     | 3 877 490                     |
| IN 140/5-L                | MB 16:    | 300 - 1600 °C | 3 877 460                     | 3 877 470                     |
| (focusable optics)        | MB 15:    | 450 - 1500 °C | 3 877 900                     | 3 877 910                     |
|                           | MB 25:    | 500 - 2500 °C | 3 877 520                     | 3 877 530                     |
| IN 140/5-L (fixed optics) | MB 15:    | 450 - 1500 °C | 3 877 500                     | 3 877 510                     |

Ordering notes:

- When ordering a type IN 140/5 or IN 140/5-H, please select one optics (1-N, 2-N or 3-N).
- A connection cable is not included in scope of delivery and must be ordered separately.

### Scope of delivery:

Device with thru-lens sighting or laser targeting light, selectable optics, PC software "InfraWin", allen key 3 mm, and operation manual.



# Reference Numbers (Accessories)

| 3 820 340 | Connection cable, length 5 m, 90° connector       | 3 835 460 | 90° mirror with CaF <sub>2</sub> window                                    |
|-----------|---|-----------|--|
| 3 820 530 | Connection cable, length 10 m, 90° connector      | 3 843 530 | Scanner SCA 140, (scanning angle 0 - 12°, 1 - 5 Hz), with CaF <sub>2</sub> |
| 3 820 540 | Connection cable, length 15 m, 90° connector      |           | window   |
| 3 820 830 | Connection cable, length 20 m, 90° connector      | 3 835 290 | Air purge for scanner SCA 140  |
| 3 820 840 | Connection cable, length 25 m, 90° connector      | 3 852 290 | Power supply NG DC for DIN rail mounting; 100 to 240 V AC ⇒                |
| 3 820 550 | Connection cable, length 30 m, 90° connector      |           | 24 V DC, 1 A   |
| 3 820 330 | Connection cable, length 5 m, straight connector  | 3 890 640 | LED digital display DA 4000-N  |
| 3 820 500 | Connection cable, length 10 m, straight connector | 3 890 650 | LED digital display DA 4000: with 2 limit switches                         |
| 3 820 510 | Connection cable, length 15 m, straight connector | 3 890 560 | LED digital display DA 6000-N: with possibility for pyrometer              |
| 3 820 810 | Connection cable, length 20 m, straight connector |           | parameter settings for digital IMPAC pyrometers; RS232 interface           |
| 3 820 820 | Connection cable, length 25 m, straight connector | 3 890 570 | LED digital display DA 6000-N: with possibility for pyrometer              |
| 3 820 520 | Connection cable, length 30 m, straight connector |           | parameter settings for digital IMPAC pyrometers; RS485 interface           |
| 3 820 740 | Connection cable, length 5 m, straight connector, | 3 890 520 | LED digital display DA 6000; DA 6000-N additional with 2 limit             |
|           | temperature resistant up to 200 °C                |           | switches and analog input and output, RS232 interface                      |
| 3 820 750 | Connection cable, length 5 m, 90° connector,      | 3 890 530 | LED digital display DA 6000; DA 6000-N additional with 2 limit             |
|           | temperature resistant up to 200 °C                |           | switches and analog input and output, RS485 interface                      |
| 3 834 280 | Adjustable mounting angle                         | 3 825 430 | I-7520, RS232 ↔ RS485 converter  |
| 3 834 270 | Ball and socket mounting                          | 3 835 060 | Air purge for cooling jacket   |
| 3 835 230 | Air purge   | 3 834 140 | Heavy ball and socket mounting for cooling jacket                          |
| 3 837 290 | Cooling jacket, stainless steel                   | 3 837 240 | Cooling plate  |

## **Accessories Overview**



Ball and socket mounting



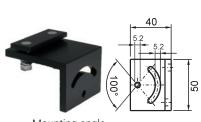
Cooling plate



90° mirror



air purge



Mounting angle



Stainless steel cooling jacket



Scanner SCA 140 for small angles up to 12°



LED digital display DA 6000

## **LumaSense Technologies**

**Americas and Australia** Sales & Service Santa Clara, CA Ph: +1 800 631 0176

Fax: +1 408 727 1677

Europe, Middle East, Africa Sales & Service Frankfurt, Germany Ph: +49 69 97373 0 Fax: +49 69 97373 167

Sales & Support Center Mumbai, India

Ph: +91 22 67419203 Fax: +91 22 67419201 Sales & Support Center Shanghai, China

Ph: +86 133 1182 7766 Fax: +86 21 5877 2383

**Temperature and Gas Sensing Solutions** 

#### www.lumasenseinc.com

info@lumasenseinc.com LumaSense Technologies, Inc., reserves the right to change the information in this publication at any time.